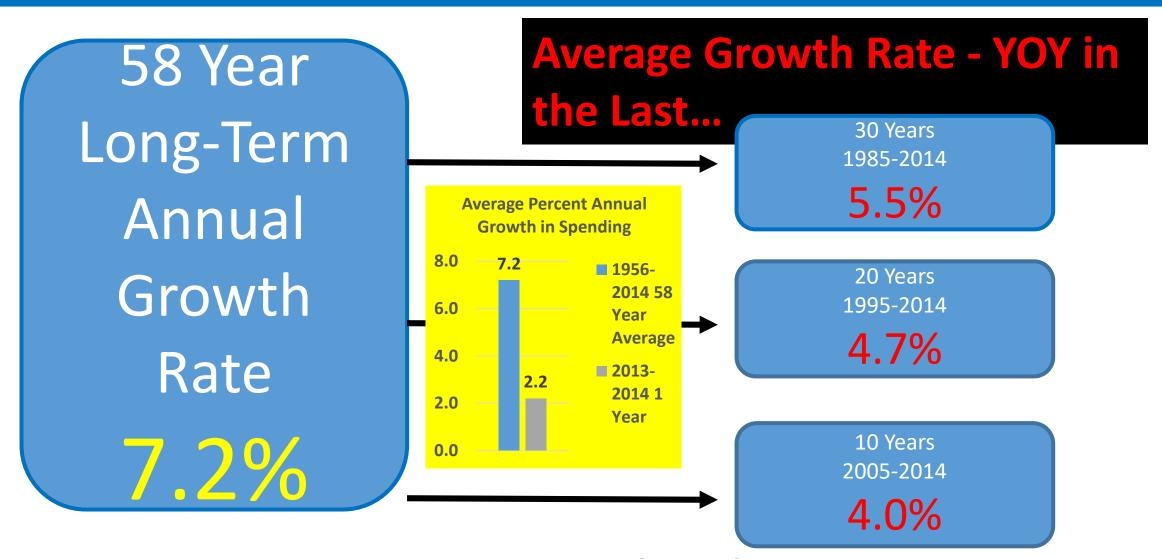


Total Spending Up from 2013 to 2014

Combined Water & Sewer 2.2% to \$115.5 Bill

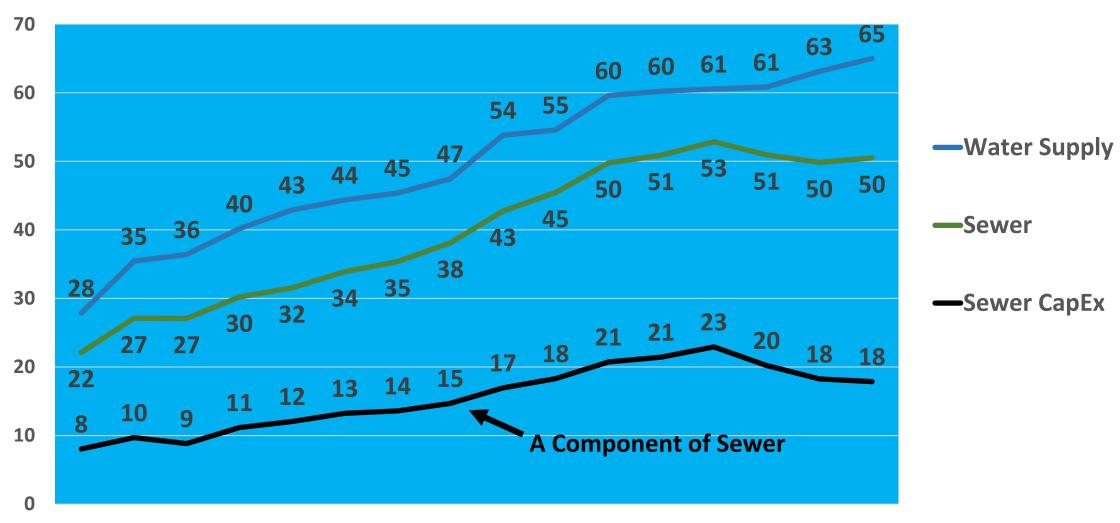
Water 2.9% to \$64.9 Bill Sewer 1.3% to \$50.5 Bill

Percentage Growth in Public Water Investment



Mayors Water Council - Anderson

Local Government Water and Sewer Investment (\$ Bill)



1995 2000 2001 2002 2003 2004 2005 2006 2007 2008 2009 2010 2011 2012 2013 2014

Local Government Expenditures on Public Water and Sewer (Vast inventory of plants and pipes

1956 - 2014

\$2.3 Trillion

\$1.3 Trillion Water

\$1.0 Trillion Sewer

2014

Expenditures on Public Water and Sewer –

on Average For Every:

Minute: \$219,683

Hour: \$13,180,969 (\$13 mill/hour)

Day: \$316 mill/day)

Week: \$2.2 bill

Month: \$9.6 bill

Mayors Water Council - Anderson

State and Local Construction, 1993-2014 \$4.4 Trillion

Water and Sewer
\$638 Billion
(14.3% of Total Construction)
\$250.7 Billion
\$387.3 Billion

		1993- 2014	
22/Yrs		SPEND	1993
RANK	COMPONENT	(\$Bill)	RANK
1	Sewer Line/pump station	163,308	2
2	WWTP	119,657	1
3	Water Line	111,394	3
4	Water Treatment Plant	87,769	5
5	Sewer Treatment Plant	65,394	4
6	WW Line	32,814	6
7	Water Pump Station	16,833	9
8	Water Tank/Tower	14,579	8
9	Reservoir	11,131	7
10	Well	8,685	10

Mayors Water Council - Anderson

1993-2014 Percent Change

LOW HIGH

Spending Volume

HIGH

Water Treatment Plant:

Sewer Line:

201%/\$163 bill

119%/\$88 bill

Water Line: 78%/\$111 bill

Wastewater Treatment Plant:

114%/\$119 bill

LOW

Reservoir: 54%/\$11 bill

Tank/Tower: 122%/\$14 bill

Sewer Plant: -1%/\$65 bill

Wastewater Line: 109%/\$33 bill

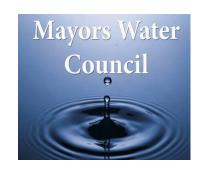
Well: 260%/\$8.7 bill

Water Pump Station:

247%/\$17 bill

Mayors Water Council - Anderson Pipes and Pumps

		1993	2014	1993-
	2014			
		(\$ Mill)	(\$Mill)	(\$Mill)
•	Sewer Line/Pump Station (26%)	3,294	9,919	163,308
•	Water Supply Line (17%)	3,225	5,754	111,394
•	Wastewater Line/Drain (5%)	966	2,026	32,814
•	Water Supply Pump Station (2%)	241	837	16,833
•	Total Pipes and Pumps (50%)			324,349
•	All-In Total Construction			638 Billion



usmayors.org

Mayors Water Council

A Task Force of the United States Conference of Mayors

The Mayors Water Council provides a forum for Mayors to discuss issues impacting how their cities provide safe, adequate and affordable water and wastewater services and infrastructure in America's Principal Cities in the 21st Century. It is open to all Mayors, and focuses on water resources development, including: surface and sub-surface infrastructure financing and operations; water supply management; Public-Private watershed planning; Partnerships; water conservation; and, asset management and modernization of systems. The Mayors Water Council facilitates dissemination of information on best practices and public water policy.